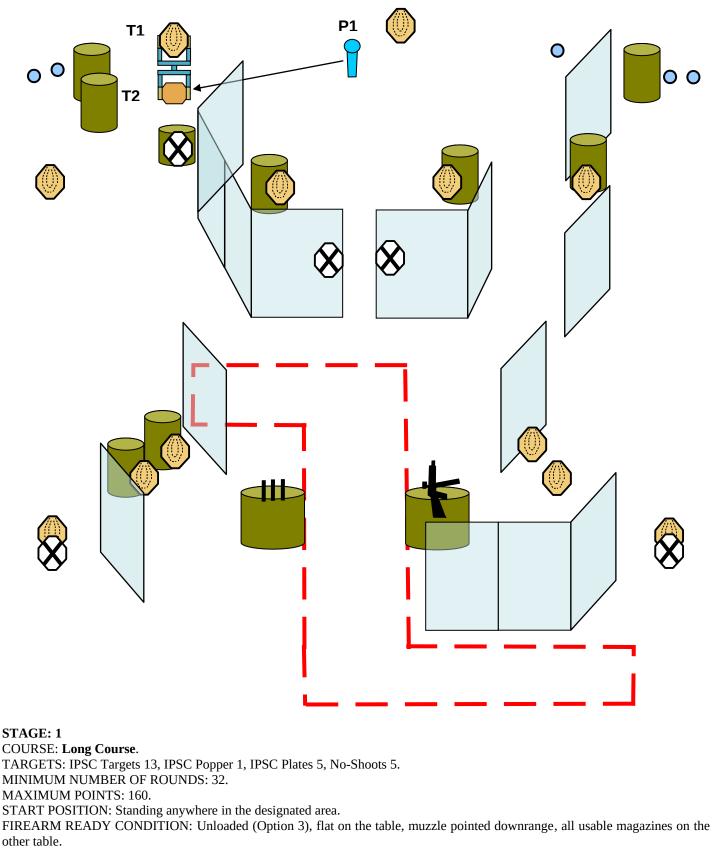
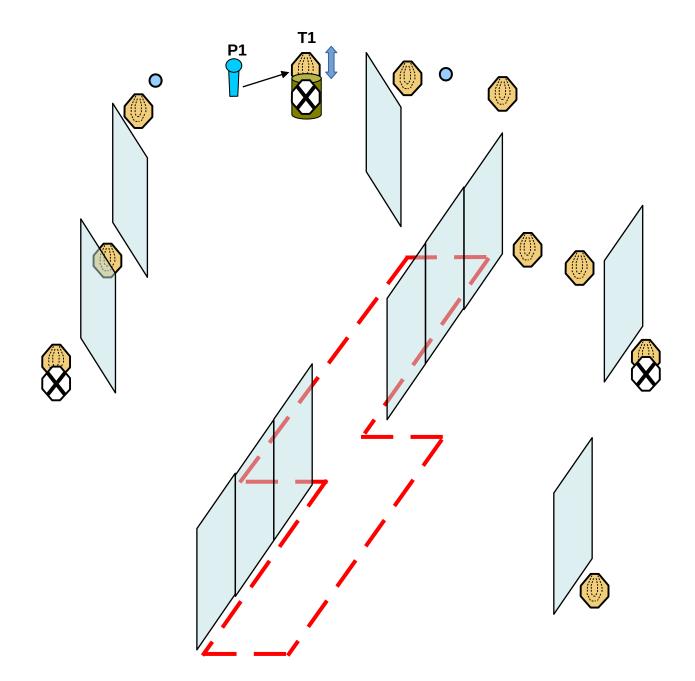
STAGE 1



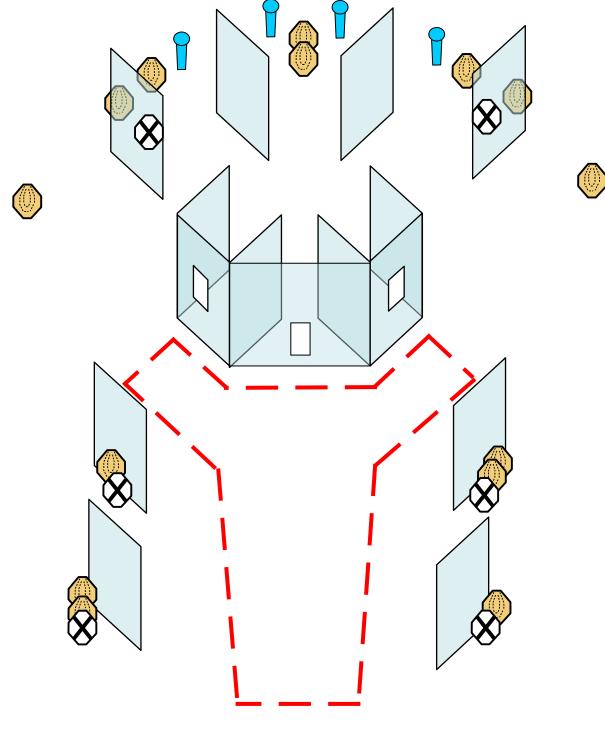
TIME START: Audible signal.

PROCEDURE: After start signal engage all targets.

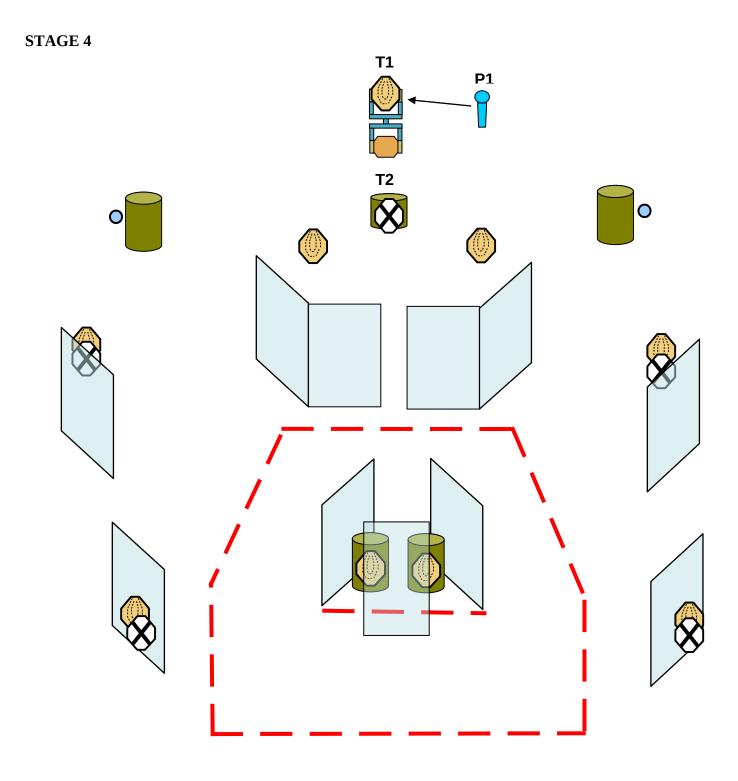
SPECIAL EQUIPMENT: Popper P1 activates flipping targets T1-T2.



STAGE: 2 COURSE: Medium Course. TARGETS: IPSC Targets 10, IPSC Popper 1, IPSC Plates 2, No-Shoots 3. MINIMUM NUMBER OF ROUNDS: 23. MAXIMUM POINTS: 115. START POSITION: Standing anywhere in the designated area. FIREARM READY CONDITION: Loaded (Option 1), held in both hands. TIME START: Audible signal. PROCEDURE: After start signal engage all targets. SPECIAL EQUIPMENT: Popper P1 activates Up-Down moving target T1which remain visible at rest.

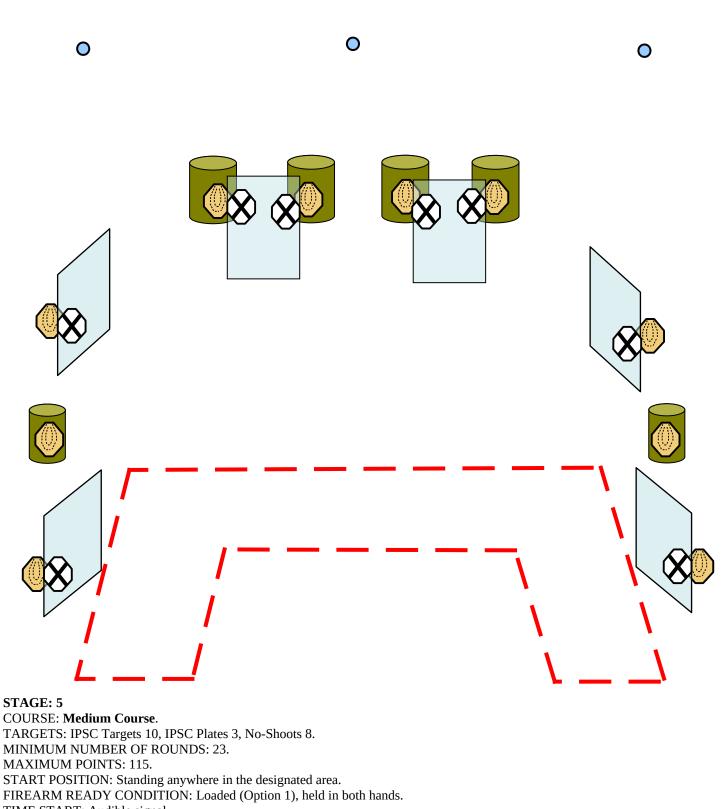


STAGE: 3 COURSE: **Long Course**. TARGETS: IPSC Targets 14, IPSC Popper 4, No-Shoots 6. MINIMUM NUMBER OF ROUNDS: 32. MAXIMUM POINTS: 160. START POSITION: Standing anywhere in the designated area. FIREARM READY CONDITION: Loaded (Option 1), held in both hands. TIME START: Audible signal. PROCEDURE: After start signal engage all targets.

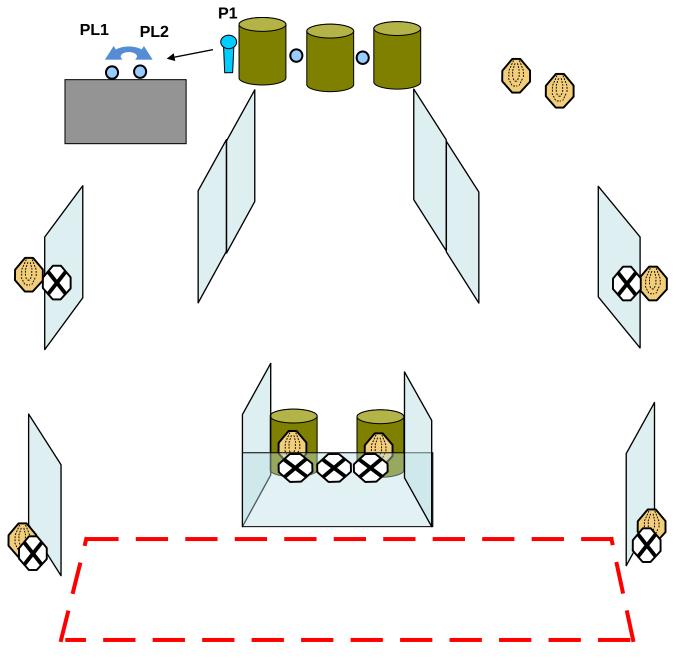


STAGE: 4 COURSE: Medium Course. TARGETS: IPSC Targets 10, IPSC Popper 1, IPSC Plates 2, No-Shoots 5. MINIMUM NUMBER OF ROUNDS: 23. MAXIMUM POINTS: 115. START POSITION: Standing anywhere in the designated area. FIREARM READY CONDITION: Loaded (Option 1), held in both hands. TIME START: Audible signal. PROCEDURE: After start signal engage all targets. SPECIAL EQUIPMENT: Popper P1 activates flipping targets T1-T2.

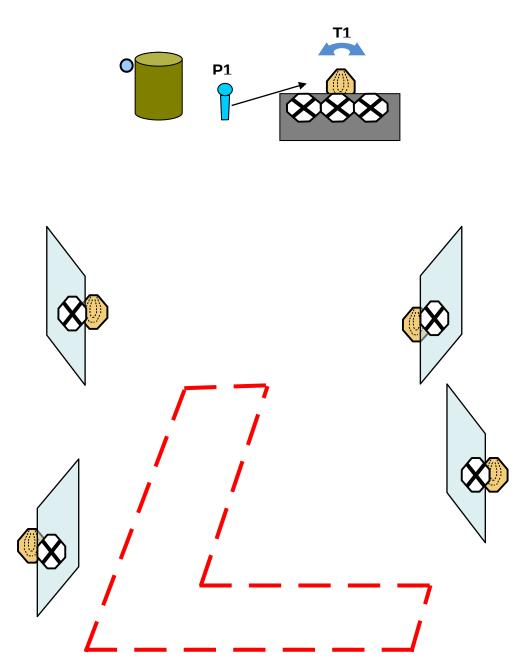
STAGE 5



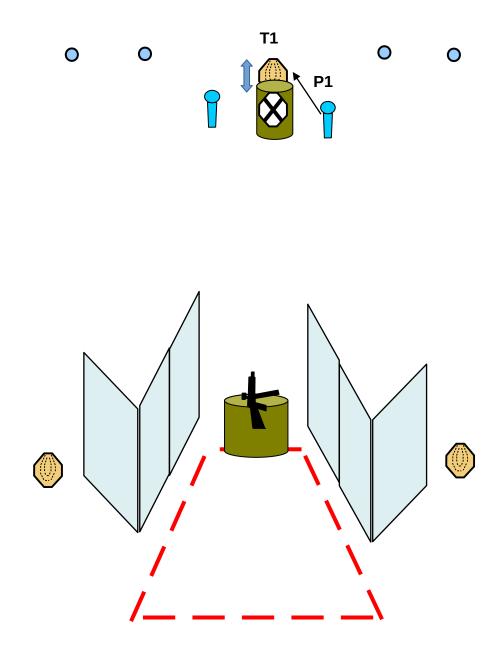
TIME START: Audible signal. PROCEDURE: After start signal engage all targets.



STAGE: 6
COURSE: Medium Course.
TARGETS: IPSC Targets 8, IPSC Popper 1, IPSC Plates 4, No-Shoots 7.
MINIMUM NUMBER OF ROUNDS: 21.
MAXIMUM POINTS: 105.
START POSITION: Standing anywhere in the designated area.
FIREARM READY CONDITION: Loaded (Option 1), held in both hands.
TIME START: Audible signal.
PROCEDURE: After start signal engage all targets.
SPECIAL EQUIPMENT: Popper P1 activates Swinging plates PL1-PL2 which remain visible at rest.

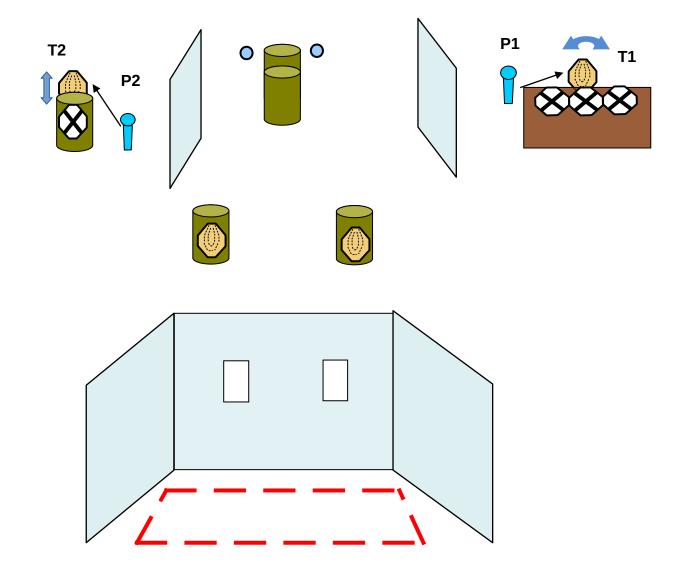


STAGE: 7
COURSE: Short course.
TARGETS: IPSC Targets 5, IPSC Popper 1, IPSC Plates 1, No-Shoots 7.
MINIMUM NUMBER OF ROUNDS: 12.
MAXIMUM POINTS: 60.
START POSITION: Standing anywhere in the designated area.
FIREARM READY CONDITION: Loaded (Option 1), held in both hands.
TIME START: Audible signal.
PROCEDURE: After start signal engage all targets.
SPECIAL EQUIPMENT: Popper P1 activates Swinger T1 which remains visible at rest.

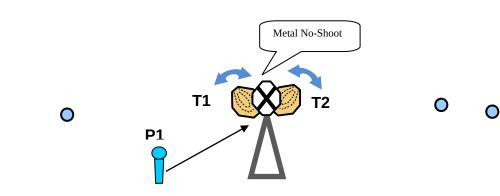


STAGE: 8
COURSE: Short course.
TARGETS: IPSC Targets 3, IPSC Popper 2, IPSC Plates 4, No-Shoots 1.
MINIMUM NUMBER OF ROUNDS: 12.
MAXIMUM POINTS: 60.
START POSITION: Standing anywhere in the designated area.
FIREARM READY CONDITION: Loaded (Option 1), flat on the table, muzzle pointed downrange.
TIME START: Audible signal.
PROCEDURE: After start signal engage all targets.
SPECIAL EQUIPMENT: Popper P1 activates Up-Down moving target T1which remain visible at rest.

STAGE 9

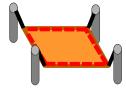


STAGE: 9 COURSE: Short course. TARGETS: IPSC Targets 4, IPSC Popper 2, PSC Plates 2, No-Shoots 4. MINIMUM NUMBER OF ROUNDS: 12. MAXIMUM POINTS: 60. START POSITION: Standing anywhere in the designated area. FIREARM READY CONDITION: Loaded (Option 1), held in both hands. TIME START: Audible signal. PROCEDURE: After start signal engage all targets. SPECIAL EQUIPMENT: Popper P1 activates Swinger T1 which remains visible at rest. Popper P2 activates Up-Down moving target T2which remain visible at rest.



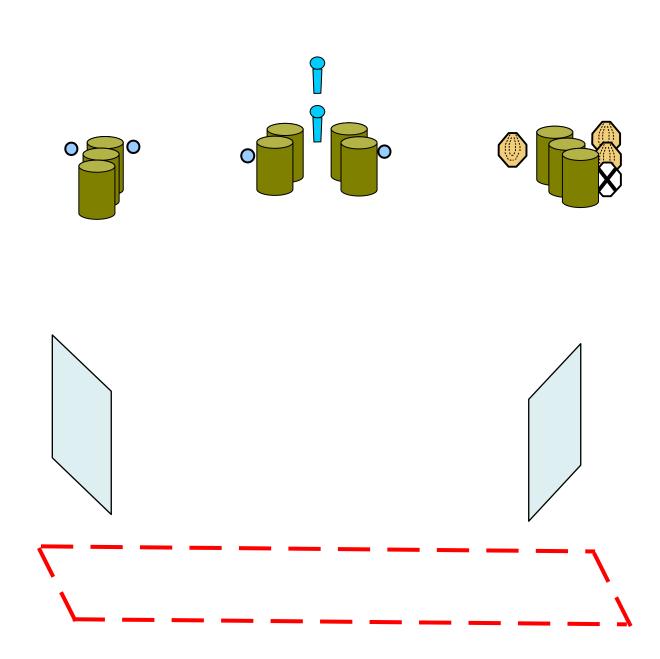




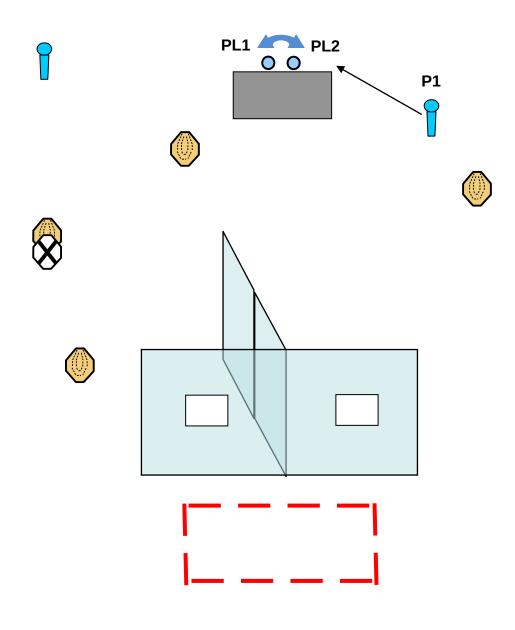


STAGE: 10 COURSE: Short course. TARGETS: IPSC Targets 4, IPSC Popper 1, IPSC Plates 3, No-Shoots 1 . MINIMUM NUMBER OF ROUNDS: 12. MAXIMUM POINTS: 60. START POSITION: Standing on the platform, within the designated area, facing downrange. FIREARM READY CONDITION: Unloaded (Option 3), held in both hands. TIME START: Audible signal. PROCEDURE: After start signal engage all targets. SPECIAL EQUIPMENT: Popper P1 activates Swinger T1-T2 which remains visible at rest.

STAGE 11



STAGE: 11 COURSE: Short course. TARGETS: IPSC Targets 3, IPSC Popper 2, IPSC Plates 4, No-Shoots 1. MINIMUM NUMBER OF ROUNDS: 12. MAXIMUM POINTS: 60. START POSITION: Standing anywhere in the designated area. FIREARM READY CONDITION: Loaded (Option 1), held in both hands. TIME START: Audible signal. PROCEDURE: After start signal engage all targets.



STAGE: 12 COURSE: Short course. TARGETS: IPSC Targets 4, IPSC Poppers 2, IPSC Plates 2, No-Shoots 1. MINIMUM NUMBER OF ROUNDS: 12. MAXIMUM POINTS: 60. START POSITION: Standing anywhere in the designated area. FIREARM READY CONDITION: Loaded (Option 2), magazine filled and fitted, chamber empty, action closed, held in both hands. TIME START: Audible signal. PROCEDURE: After start signal engage all targets. SPECIAL EQUIPMENT: Popper P1 activates Swinging plates PL1-PL2 which remains visible at rest.

Sumary:

Match ID: Match Name: Level: Region: City: Club: Match Date: Discipline: Number of Days: Minimum Rounds: Number of Stages:

Long course – 2 Medium course – 4 Short course – 6

IPSC Targets – 88 IPSC Poppers – 18 IPSC Plates – 32 No-Shoots – 40+

Minimum Rounds – 226 Max. points – 1130 D96137015 Vilnius Open PCC 2020 III Lithuania Vilnius Suvio Akademija 2020-09-12 PCC 1 226 12